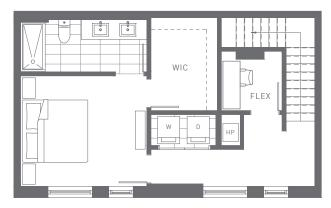


3 BED + FLEX 2.5 BATH

MODE

Interior 1987-2026 SQFT • Exterior 150 SQFT



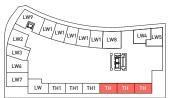
LEVEL 3



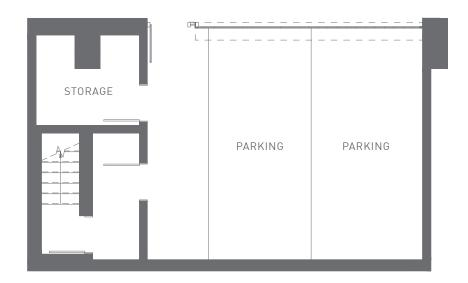
LEVEL 2







1/2



PARKING